Product Focus FLOQSwabs®

FLOQSwabs®

The swab that reinvented sample collection





FLOQSwabs® consist of a customizable molded plastic shaft and a tip coated with perpendicular short Nylon® fibers. Unlike other swab technologies, this ensures a quick, capillarity-driven sample uptake and an efficient elution of the biological specimen due to the absence of a disorganized fiber structure trapping the sample¹. Thanks to this superior elution efficiency, FLOQSwabs® ensure a flawless specimen collection, expanding downstream testing capabilities². In addition, the availability of variable sizes, diameters, and tip shapes to be used in plenty of applications made FLOQSwabs® a well-tolerated alternative to invasive, painful, and costly collection procedures³.4.



Superior



Compared to other swabs, FLOQSwabs® have no internal core to trap the sample, allowing rapid adsorption and ensuring fast and complete specimen elution.

Designed for multiple collection sites



Various shaft and tip dimensions made FLOQSwabs® a well-tolerated alternative to invasive and costly collection procedures in many anatomical sites.

Combinable with different media



FLOQSwabs® can be paired with different bacteriology and virology collection and transport media, expanding their flexibility even further and making them compatible with countless downstream assays.

Customizable



Do you have special needs?

Customized FLOQSwabs® are also available upon request.

Liquid-Based Microbiology

The perfect match

The combination of FLOQSwabs® with different Bacteriology and Virology transport media expands their flexibility even further. Whether you have a specific collection site, pathogen, or downstream application in mind, Copan will be able to suggest the best combination to suit your needs.



Fields of application

Preanalytics made different



Respiratory infections



Antimicrobial Resistances



Self-collection



STIs and Cervical Cancer



Gastrointestinal infections



Hospital-Acquired Infections



Genetics and Microbiome



Cutaneous Infections



Forensics



Veterinary



Food & Nutrition



Cosmetics & Personal Care

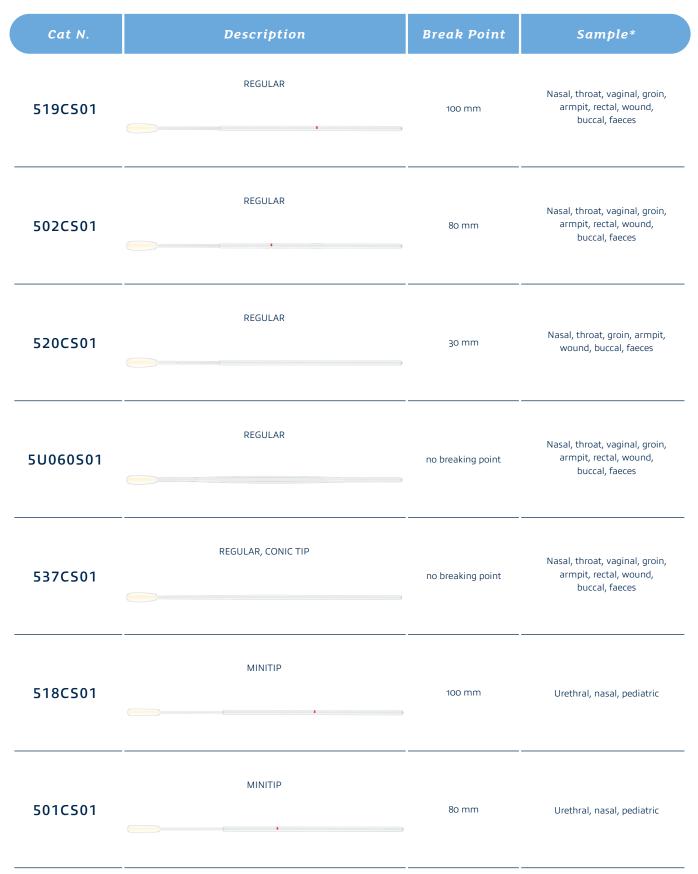


Pharma

FLOQSwabs®

Ordering information

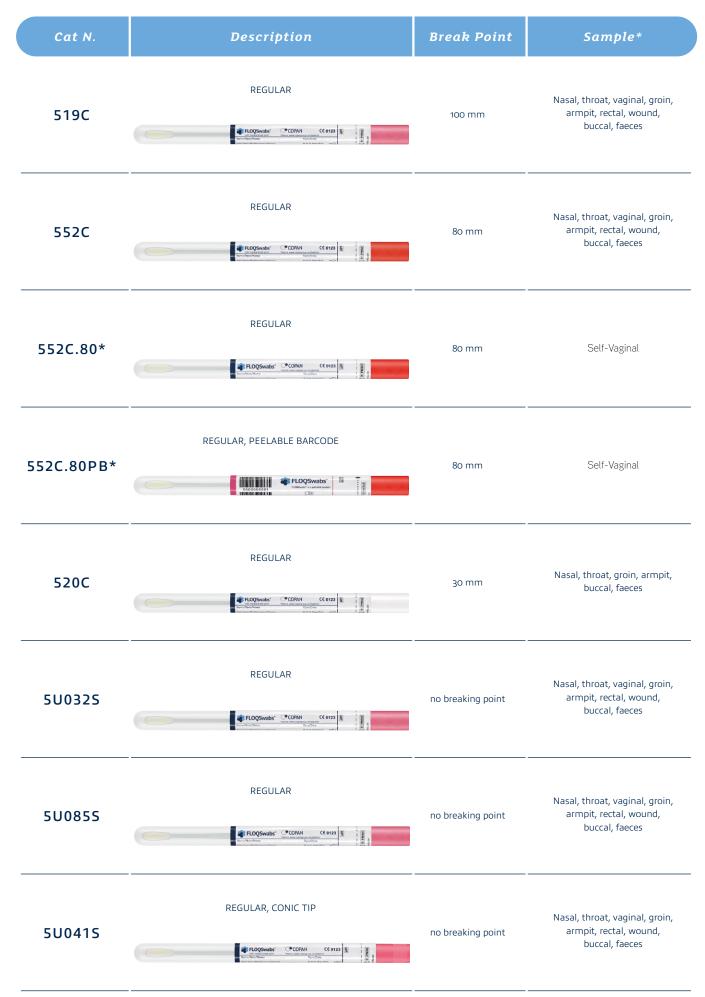
FLOQSwabs® offer variable sizes, diameters, breaking points, and tip shapes to be used in plenty of applications. Do you have a specific application in mind? Choose the right FLOQSwabs®!

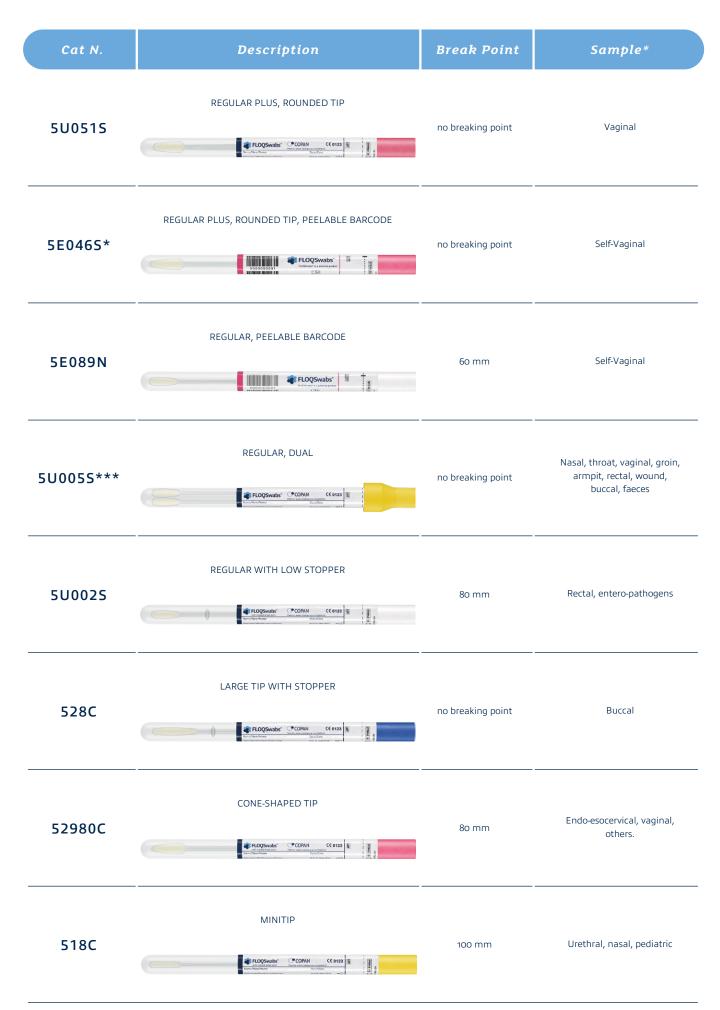


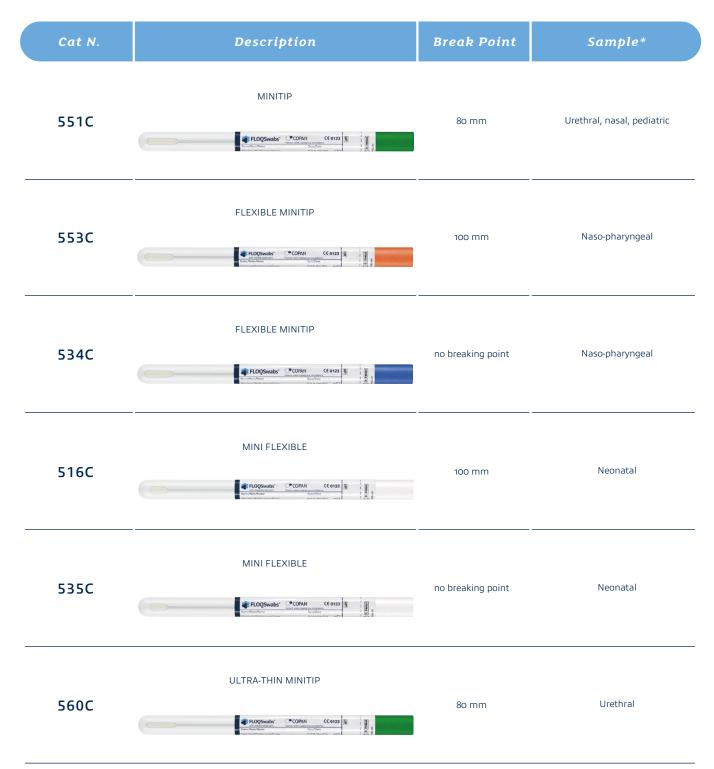
Cat N.	Description	Break Point	Sample*
525CS01	ULTRA-THIN MINITIP	80 mm	Urethral
503CS01	FLEXIBLE	100 mm	Naso-pharyngeal
534CS01	FLEXIBLE	no breaking point	Naso-pharyngeal
5U073S01****	FLEXIBLE, IN BULK	no breaking point	Naso-pharyngeal
516CS01	MINI FLEXIBLE	100 mm	Neonatal
535CS01	MINI FLEXIBLE	no breaking point	Neonatal
511CS01*	CONE-SHAPED	8o mm	Endo-esocervical
570CS01*	L-SHAPED	80 mm	Endo-esocervical



FLOQSwabs® - STERILE | Packaging: 1000 pcs (10 boxes of 100 pcs in a case) | *Packaging: 500 pcs (10 boxes of 50 pcs in a case)|**Packaging: 1500 pcs in a case







FLOQSwabs® - STERILE | Packaging: 1000 pcs (10 boxes of 100 pcs in a case)

Scientific references

All the independent studies we cited in this product focus are listed here.

- 1. Zasada, A.A., Zacharczuk, K., Woźnica, K. et al. The influence of a swab type on the results of point-of-care tests. AMB Expr, 2020
- 2. Patrick Kiio Munywoki, Fauzat Hamid, Martin Mutunga, et al. Improved detection of respiratory viruses in pediatric outpatients with acute respiratory illness by Real-Time PCR using nasopharyngeal Flocked swabs. Journal of Clinical Microbiology, 2011.
- 3. Avika Misra, David J. Speicher, Kathy Luinstra, et al. Self-collected oral flocked swabs to measure prevalence of Epstein-Barr Virus antibodies and DNA amongst university students. Diagnostic Microbiology and Infectious Disease, 2021.
- 4. M Saville, D Hawkes, MHT Keung, et al. Analytical performance of HPV assays on vaginal self-collected vs practitioner-collected cervical samples: the SCoPE study. Journal of Clinical Virology, 2020



Vertrieb durch / distributed by:

Mast Diagnostica GmbH Feldstraße 20 DE-23858 Reinfeld Tel. +49 (0)4533 2007 0 Fax +49 (0)4533 2007 68



This document may contain product information otherwise not accessible or valid in your country. Please be aware that Copan Italia S.p.A. does take any responsibility for accessing such information which may not comply with any valid legal process, regulation, registration or usage in the country of your origin. Product clearance and availability restrictions may apply in some Countries. Please refer to Copan website (www.copangroup.com) to view and/or download the most recent version of the brochure. This document is mainly intended for marketing purposes, always consult product insert for complete information. The use of these products in association with diagnostic kits or instrumentation should be previously validated by the user. ©2021 Copan Italia. All rights reserved. The trademarks mentioned herein are property of Copan Italia S.p.A.

Code: JMKPF011R00

